

Mainsheet Cleat Base V1

Tools required:

- Pozidrive screwdriver
- Wire cutters (to cut cable ties)

Contents:

- 1 x mainsheet cleat base
- 4 x machine screws
- 2 x cable ties



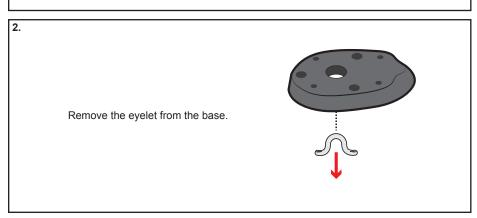
PLEASE FOLLOW RIGGING GUIDE IN CORRECT ORDER



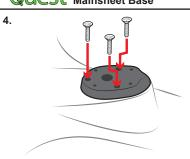
1 RS QUEST Mainsheet Base

Undo the shackle and remove the mainsheet cleat, spring and shackle from the base.

Remove the 3 screws which hold the base and then remove the base from the boat.



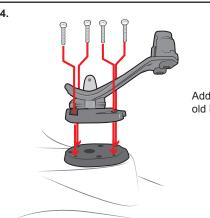




Screw the base back onto the boat using the screws removed in step 2.



Make sure it is screwed down tight.



Add the new mainsheet swivel base on top of the old base using the 4 machine screws provided.

